Specifications MEZZO72ST

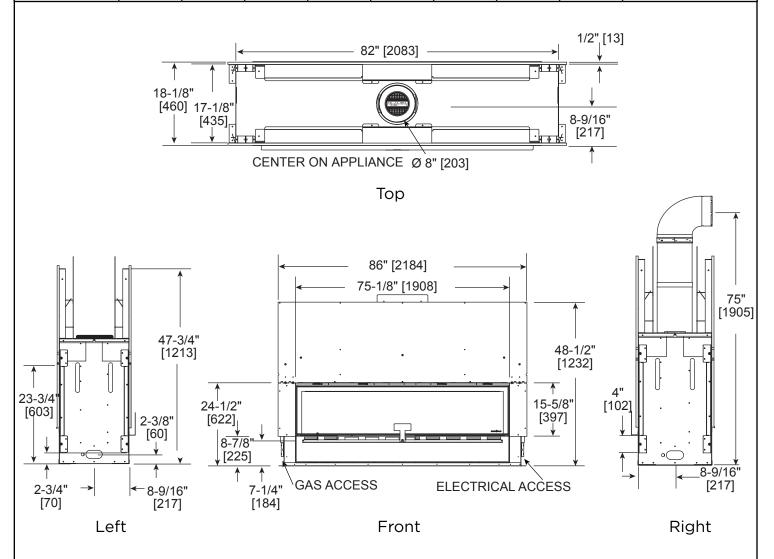


Please consult the manufacturer's installation manual for all details and requirements before making a final design layout decision.

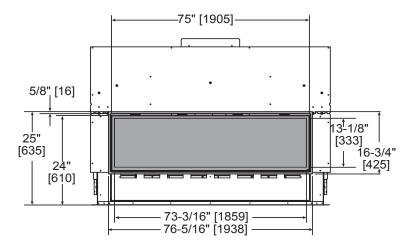
# MEZZO72ST

72" See-Through Direct Vent Gas Fireplace

MODEL	FRONT WIDTH		BACK WIDTH		HEIGHT		DEPTH		GLASS SIZE
MEZZO72ST	Actual	Framing	Actual	Framing	Actual	Framing	Actual	Framing	71-1/2 x 12-1/2
	82	84-1/4	82	84-1/4	47-3/4	48	17-1/8	17	



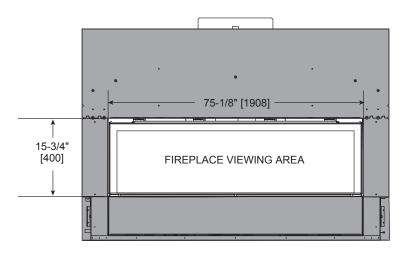
# FRONT DIMENSIONS



Clean Face Trim

- Rectangular holes on bottom of access panel should be covered.
- Approved for 0"-4" finishing material on inside fit method
- If finishing materials are 0-1" thick, the outer trim ring should be adjusted out so that the trim ring overlaps the finishing material. This is intended to provide the cleanest look.
- If finishing materials are 1-4" thick, install the trim ring all the way in and place finishing material over the trim ring.

# FINISHED OPENING DIMENSIONS

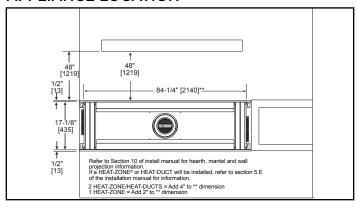


Inside Fit Method (Clean Face Trim)

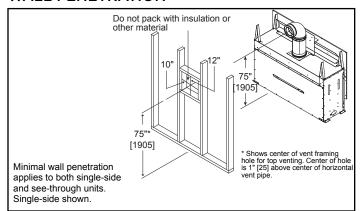


**Specifications** MEZZO72ST

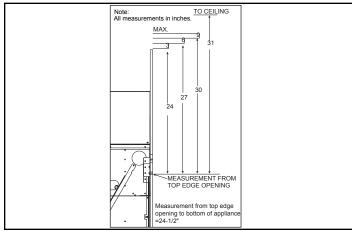
#### APPLIANCE LOCATION



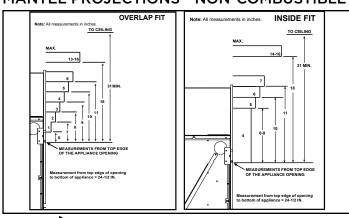
# WALL PENETRATION



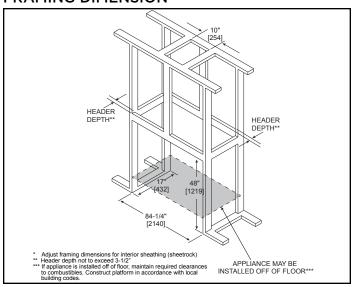
# **MANTEL PROJECTIONS - COMBUSTIBLE**



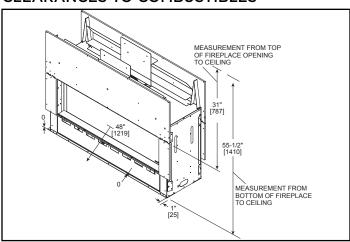
#### MANTEL PROJECTIONS - NON-COMBUSTIBLE



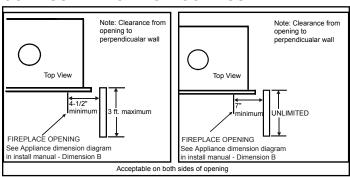
#### FRAMING DIMENSION



#### **CLEARANCES TO COMBUSTIBLES**



# MANTEL LEG/WALL PROJECTIONS COMBUSTIBLE OR NON-COMBUSTIBLE



PRODUCT LISTING CODES				
US	ANSI Z21.88-2014			
CAN	CSA 2.33-2014			
CUL US LISTED	UL307B			

Product information provided is not complete and is subject to change without notice. Product installation must adhere strictly to instructions accompanying product to avoid risk of fire and potential injury.

Additional information can be found online at www.heatnglo.com



Lakeville, MN Web: heatnglo.com Phone: 888-427-3973 952-985-6000

